

ESF / ESF Reporting / HEERF - 143050107 - Year One - Review

HEERF Fund

Closed

Annual Report - Year One

Last Modified: pbene@benes.edu - 2/8/2021, 11:51:42 PM

- 1 - 2 - 3 - 4 - 5 - 6 - 7 - 8 - 9 - 10 - 11 **Review**

Instructions

Expand All



^

DUNS#

143050107

BENE'S INTERNATIONAL SCHOOL OF BEAUTY, INC - Review

General Information

Institutional Identifiers and Contact Information:

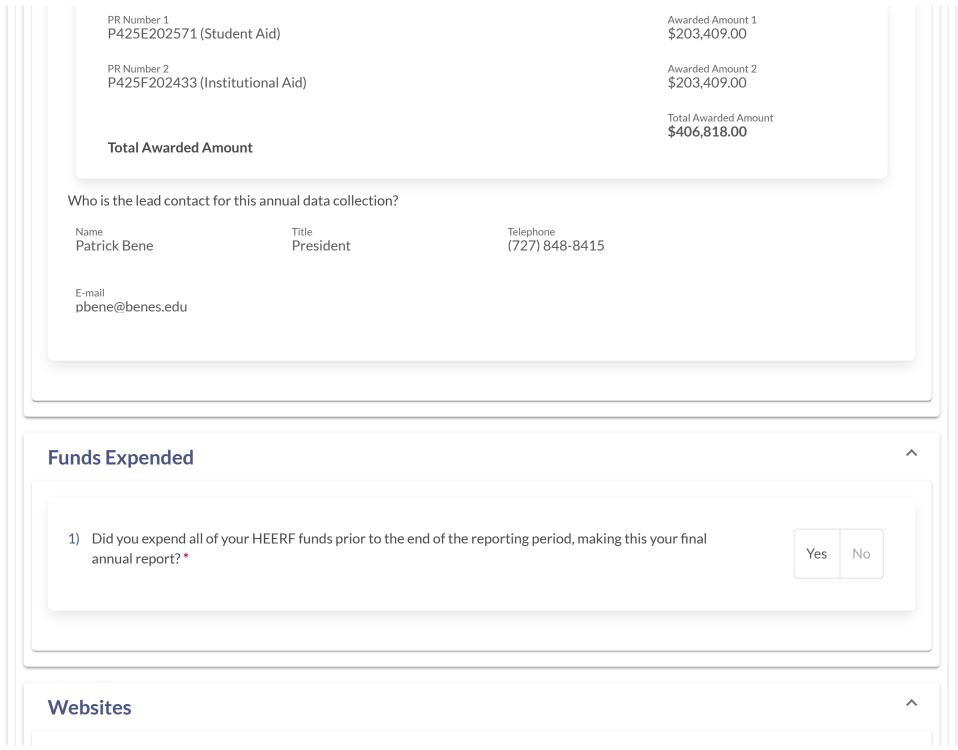
Collapse All

Institution Name
BENE'S INTERNATIONAL SCHOOL OF BEAUTY, INC

Please identify the OPEID(s) for this institution:

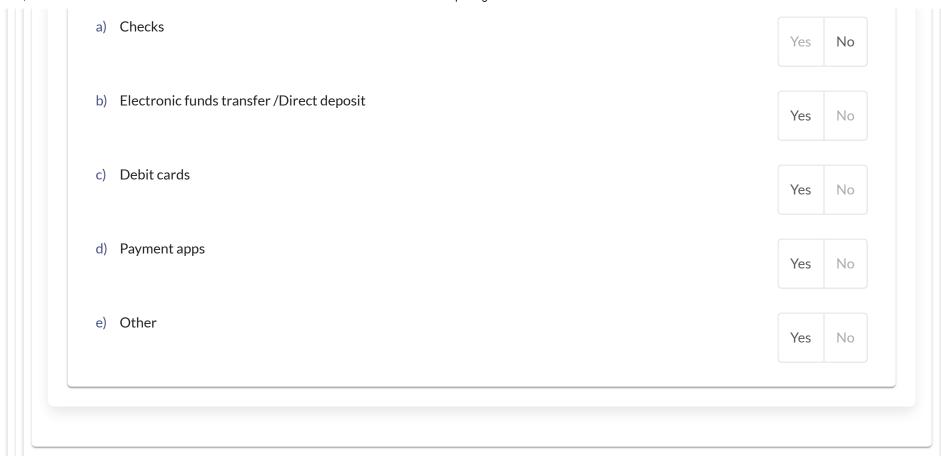
03018500

Please report on these HEERF grant PR/Award Numbers:



2) Reporting on institution websites: www.benes.edu a) CARES HEERF quarterly reporting webpage URL: b) Student Portion Reporting: Provide all active website URLs posted by your campus, or by the institution on behalf of your campus(es), as required by the August 31 notice in the Federal Register (including any URLs that are still active that provide archived information). c) Institutional Portion, (a)(2), and (a)(3) Reporting: Provide all active website URLs posted by your campus, or by institutions on behalf of your campus(es) as required by the quarterly Higher Education Emergency Relief Fund (HEERF) Data Collection Form (including any URLs that are still active that provide archived information). **Student Eligibility** 3) How did your institution determine which students were eligible **(1)** to receive emergency financial aid grants under any of the CARES Act HEERF programs? My institution has received an Institutional Student Information Record (ISIR) or Student Aid Yes No Report (SAR) on file that verifies student eligibility for Title IV, federal student aid (Title IV aid). My institution allowed students to attest to their eligibility for Title IV aid by completing an

alternative application form developed by the institution for this purpose. Yes No My institution used another method for determining which students were eligible to receive Yes No emergency financial aid grants under the CARES Act. **Aid Determination** 4) How did your institution determine which students received emergency financial aid grants to students and how much each student would receive? Please indicate if any of the following strategies were used. 4.1) Did you distribute the same amount to all eligible students regardless of different circumstances?* Yes No a **Aid Distribution** 5) How did your institution distribute the emergency financial aid grants to students?





6) Did your institution provide any instructions, directions, or guidance to students (e.g. FAQs) about the emergency financial aid grants upon disbursement? *

Yes No

a) Upload PDF/MS Word document instructions, directions, or guidance (up to 5 files):

The grantee has uploaded 1 files in response to this question.

or

b) Provide any active URLs with instructions, directions, or guidance on how to use the grants:

Emergency Financial Aid

7) Use the instructions noted in the Appendix to complete the following table

Emergency Financial Aid Grants Awarded to Students (direct grants and amounts reimbursed)

Number of Students

Amount Disbursed - Section 18004(a)(1)

Minimum and Maximum Awards

Number of Eligible Students

7.1) How many students were eligible to receive HEERF emergency grants made available under section 18004 of the CARES Act




?

7.1.1) All HEERF Emergency Financial Aid Grant eligible students

317

7.1.2) Undergraduates





i) Full-time students ii) Part-time students

Full-time students

Part-time students

Number of HEERF Student Recipients - Emergency Grants to Students (unduplicated)

7.2) How many students received emergency financial aid grants provided under Section 18004 of the CARES Act? (unduplicated across all HEERF sections)

7.2.1) All HEERF Emergency Financial Aid Grant eligible students

317 7.2.2) Undergraduates Full-time students 🚹 Pell grant recipient Non-Pell grant recipient 119 33 a) b) Part-time students Pell grant recipient Non-Pell grant recipient 115 50 a) b) 7.2.3) Graduates i) Full-time students ii) Part-time students Full-time students Part-time students

Summary

The amounts displayed under the Summary section are auto-calculated based on the responses entered in the Number of HEERF Student **Recipients and the HEERF Amount Disbursed questions**

HEERF Amount of Grants Disbursed

What was the amount of grants disbursed to students through all HEERF funds?

All HEERF Emergency Financial Aid Grant eligible students

\$154,000.00

Undergraduates 🚹



Full-time students 🚹



a)



Pell grant recipient \$59,200.00

Non-Pell grant recipient \$16,400.00

b)

b)

Part-time students

Pell grant recipient \$56,800.00

Non-Pell grant recipient \$21,600.00

Graduates

a)

i) Full-time students ii) Part-time students Full-time students Part-time students \$0.00 \$0.00 Average HEERF Amount Awarded Among students who received HEERF emergency financial aid grants, what was the average award amount per student? All HEERF Emergency Financial Aid Grant eligible students \$485.80 Undergraduates 🚹 Full-time students 🚹 Pell grant recipient Non-Pell grant recipient \$497.48 \$496.97 b) a) Part-time students Pell grant recipient Non-Pell grant recipient \$493.91 \$432.00 b) a)

i) Full-time students Full-time students Part-time students \$0.00 Part-time students \$0.00

Funds Expended Categories

^

- 8) Provide the total amount of HEERF funds expended on the categories provided.
 - Please note that the CARES Act prohibits the use of funding for the provision of pre-enrollment recruitment activities; endowments; or capital outlays associated with facilities related to athletics, sectarian instruction, or religious worship. In addition, please note that this template is meant to serve as a guide, and therefore IHEs are not required to categorize amounts in every category listed but only those that IHEs found applicable to their unique circumstances. Lastly, reported numbers should be consistent with previously published quarterly funding reports (the sum of quarterly reports should equal the value of the annual report).
- 8.1) Providing additional emergency financial aid grants to students.



Amount in (a)(1) institutional d... \$0

Amount in (a)(2) dollars, if appli...

Amount in (a)(3) dollars, if appli...

\$

8.2) Providing reimbursements for tuition, housing, room and board, or other fee refunds.

Amount in (a)(1) institutional d... \$63,974

Amount in (a)(2) dollars, if appli...

Amount in (a)(3) dollars, if appli...

8.3) Providing tuition discounts.

Amount in (a)(1) institutional d...

Amount in (a)(2) dollars, if appli...

Amount in (a)(3) dollars, if appli...

Not Applicable

8.4) Covering the cost of providing additional technology hardware to students, such as laptops or tablets, or covering the added cost of technology fees.

Amount in (a)(1) institutional d... \$48,986.68

Amount in (a)(2) dollars, if appli...

Amount in (a)(3) dollars, if appli...

8.5) Providing or subsidizing the costs of high-speed internet to students or faculty to transition to an online environment.

Amount in (a)(1) institutional d... \$0

Amount in (a)(2) dollars, if appli...

Amount in (a)(3) dollars, if appli...

8.6) Subsidizing off-campus housing costs due to dormitory closures or decisions to limit housing to one student per room; subsidizing housing costs to reduce housing density; paying for hotels or other off-campus housing for students who need to be isolated; paying travel expenses for students who need to leave campus early due to coronavirus infections or campus interruptions.

Amount in (a)(1) institutional d...

Amount in (a)(2) dollars, if appli...

Amount in (a)(3) dollars, if appli...

\$0

8.7) Subsidizing food service to reduce density in eating facilities, to provide pre-packaged meals, or to add hours to food service operations to accommodate social distancing.

Amount in (a)(1) institutional d... \$0

Amount in (a)(2) dollars, if appli...

Amount in (a)(3) dollars, if appli...

8.8) Costs related to operating additional class sections to enable social distancing, such as those for hiring more instructors and increasing campus hours of operations.

Amount in (a)(1) institutional d... \$10,837.80

Amount in (a)(2) dollars, if appli...

Amount in (a)(3) dollars, if appli...

\$

8.9) Campus safety and operations.



Amount in (a)(1) institutional d... \$17,432.22

Amount in (a)(2) dollars, if appli...

Amount in (a)(3) dollars, if appli...

8.10) Purchasing, leasing, or renting additional instructional equipment and supplies (such as laboratory equipment or computers) to reduce the number of students sharing equipment or supplies during a single class period and to provide time for disinfection between uses.

Amount in (a)(1) institutional d... \$55,504.22

Amount in (a)(2) dollars, if appli...

Amount in (a)(3) dollars, if appli...

\$

8.11) Replacing lost revenue due to reduced enrollment.

Amount in (a)(1) institutional d...

Not Applicable

Amount in (a)(2) dollars, if appli...

Amount in (a)(3) dollars, if appli...

\$

8.12) Replacing lost revenue from non-tuition sources (i.e., cancelled ancillary events; disruption of food service, dorms, childcare or other facilities; cancellation of use of campus venues by other organizations, lost parking revenue, etc.).

Amount in (a)(1) institutional d... Amount in (a)(2) dollars, if appli... Amount in (a)(3) dollars, if appli... Not Applicable

8.13) Purchasing faculty and staff training in online instruction; or paying additional funds to staff who are providing training in addition to their regular job responsibilities.

Amount in (a)(1) institutional d... Amount in (a)(2) dollars, if appli... Amount in (a)(3) dollars, if appli... \$0

8.14) Purchasing, leasing, or renting additional equipment or software to enable distance learning, or upgrading campus wi-fi access or extending open networks to parking lots or public spaces, etc.

Amount in (a)(1) institutional d... Amount in (a)(2) dollars, if appli... Amount in (a)(3) dollars, if appli... \$6,674.08

8.15) Other Uses of (a)(1) Institutional Portion funds.



Amount in (a)(2) dollars, if appl... Amount in (a)(3) dollars, if appl... Amount in (a)(1) institutional d... \$0 Not Applicable Not Applicable

8.16) Other uses of (a)(2) or (a)(3) funds, if applicable.

Amount in (a)(1) institutional d... Amount in (a)(2) dollars, if appli... Amount in (a)(3) dollars, if appli... Not Applicable

8.17) Annual Expenditures for each Program

Amount in (a)(1) institutional d... \$203,409.00

Amount in (a)(2) dollars, if appli... \$0.00

Amount in (a)(3) dollars, if appli...

\$0.00

8.18) Total of Annual Expenditures

Total Expenditures \$203,409.00

Students Who Received Funds



- 9) Provide the number of students who ever received HEERF grant funds in the reporting period and their enrollment status at the end reporting period
 - a) How many students received emergency financial aid grants through any of the HEERF funds?

317

b) How many of the students who ever received HEERF Emergency Financial Aid Grants dropped out (withdrawal without a completion record or return to school since receiving funds)?

44

c) How many of the students who ever received HEERF Emergency Financial Aid Grants are still enrolled at your institution? 147

d) How many of the students who ever received HEERF Emergency Financial Aid Grants have completed their program of study at your institution?

13.88%

126

e) Withdrawal rate for students who received HEERF Emergency Financial Aid Grants

Full-Time Equivalent (FTE) Positions

10) Provide the number of full-time equivalent (FTE) positions as of the listed reporting dates.

(The number of FTE positions includes all staff regardless of whether the position is funded by Federal, State, local, or other funds—including instructional and non-instructional staff and contractors—and equals the sum of the number of full-time positions plus the full-time equivalent of the number of part-time positions.)

Full-time equivalent (FTE) positions as Full-time equivalent (FTE) positions as Full-time equivalent (FTE) positions as of September 30, 2018 Full-time equivalent (FTE) positions as full-time equivalent (FTE) positions (FTE) positions (FTE) positions (FTE) positions (FTE) positions (FT

49 48 48 42

Previous Cancel Submit Export Data

End Notes

Burden Statement

~

- 1 - 2 - 3 - 4 - 5 - 6 - 7 - 8 - 9 - 10 - 11 **Review**

Website Policies | API Documentation | Glossary | About the Data | Grantee Help

ED.gov